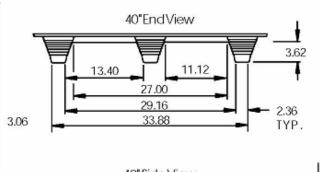


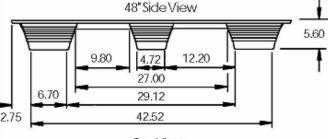
# TECHNICAL DATA SHEET

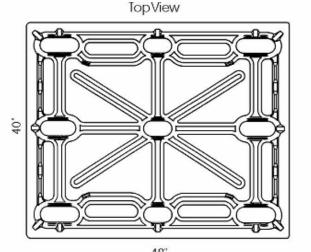
48" x 40"

(1219.20 mm x 1016.00 mm)

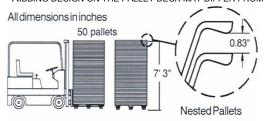
# **PRESSWOOD PALLET**







\* RIBBING DESIGN ON THE PALLET DECK MAY DIFFER FROM THAT SHOWN



Manufactured according to the werzalit. process.

# Manufacturing & Composition

Inca Pallets are molded in one solid piece from dried wood fibers and environmentally safe synthetic resin in a compression mold under high pressure and temperature.

## **Low Moisture Content**

Only 6 - 8% moisture content, no moisture transmission to product or packaging load on the pallet.

# Approximate Surface Area

Top Deck: 1000 sq. inches Footprint: 103 sq. inches

Approximate Dynamic Load Capacity\*

CAPACITY COLOR CODE PAINTED STRIPE Light 1000 lbs No Color stripe added Medium 1500 lbs. Green Heavy 2000 lbs. Red Extra Heavy 2500 lbs. White

\*Load uniformly distributed on pallet deck. Actual load capacity is application specific & dependant upon the product, packaging, load containment & handling environment. The testing of Inca pallets with the intended application is strongly recommended.

# 4 Way Entry

4-way entry with lift truck. 4-way entry with pallet jack.

#### Nestability

A stack of 50 Inca Pallets nest approximately 7' high. additional pallet, add 2" to height of stack.

## Rounded Corners & Tapered Legs

Pallets have all rounded corners and tapered legs which make them ideal for stretch or shrink wrapping.

# **Design for Safety**

Because Inca Pallets weigh up to 50% less than conventional hardwood pallets, they are safer and easier to handle. And, there are no nails or splinters to damage product or injure personnel.

#### Full Truckload Capacity

Quantities vary with pallet size and weight per truckload, typically:

WEIGHT	TRUCKLOAD	LBS./PALLET
Light	1320	31.0 (+/- 1.5)
Medium	1280	34.0 (+/- 1.5)
Heavy	1100	38.5 (+/- 1.5)
Extra Heavy	1050	41.0 (+/- 1.5)

# **Export Approved!**

Save money, time & costly delays. Inca presswood pallets are welcome worldwide. They are considered "processed wood" per ISPM 15 export wooden packaging regulations. No extra, costly treatment against infestation is required!

