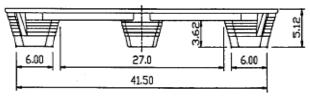
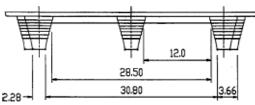


# TECHNICAL DATA SHEET **45" x 45"** (1143.00 mm x 1143.00 mm) **PRESSWOOD PALLET**

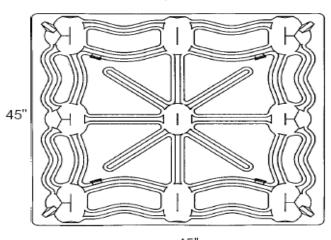
### 45" End View



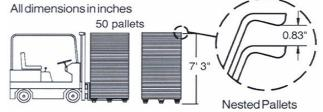
#### 45" Side View



Top View



45" \* RIBBING DESIGN ON THE PALLET DECK MAY DIFFER FROM THAT SHOWN



Manufactured according to the werzalit. process.

# **Manufacturing & Composition**

Inca Pallets are molded in one solid piece from dried wood fibers and environmentally safe synthetic resin in a compression mold under high pressure and temperature.

## Low Moisture Content

Only 6 - 8% moisture content, no moisture transmission to product or packaging load on the pallet.

## Approximate Surface Area

Top Deck: 1090 sq. inches Footprint: 110 sq. inches

#### **Approximate Dynamic Load Capacity\***

CAPACITY	COLOR CODE PAINTED STRIPE
1500 lbs.	Green
2000 lbs.	Red
2500 lbs.	White
	CAPACITY 1500 lbs. 2000 lbs.

\*Load uniformly distributed on pallet deck. Actual load capacity is application specific & dependant upon the product, packaging, load containment & handling environment. The testing of Inca pallets with the intended application is strongly recommended.

#### 4 Way Entry

4-way entry with fork truck.

k. 4-way entry with pallet jack.

#### Nestability

A stack of 50 Inca Pallets nest approximately 7' high. For each additional pallet, add 2" to height of stack.

#### Rounded Corners & Tapered Legs

Pallets have all rounded corners and tapered legs which make them ideal for stretch or shrink wrapping.

#### **Design for Safety**

Because Inca Pallets weigh up to 50% less than conventional hardwood pallets, they are safer and easier to handle. And, there are no nails or splinters to damage product or injure personnel.

# Full Truckload Capacity

Quantities var	y with pallet size and weight	ght per truckload, typically:
WEIGHT	TRUCKLOAD	LBS./PALLET
Medium	1280	34 0 (+/- 1 5)

Medium	1280	34.0 (+/- 1.5)
Heavy	1100	38.5 (+/- 1.5)
Extra Heavy	1050	41.0 (+/- 1.5)

# **Export Approved!**

Save money, time & costly delays. Inca presswood pallets are welcome worldwide. They are considered "processed wood" per ISPM 15 export wooden packaging regulations. No extra, costly treatment against infestation is required!



www.WoodExportPallets.com 1-800-350-0011